

Global Scientific Trends in Research Related to Diabetic Sarcopenia from 1993 to 2023: A Bibliometric Analysis

Qing Yang, Yuan Zhao*, Hun Lu, Yaolei Cha, Lijie Yang

College of Nursing, Dali University, Dali, China Email: 2930024663@qq.com, 645501485@qq.com

How to cite this paper: Yang, Q., Zhao, Y., Lu, H., Cha, Y.L. and Yang, L.J. (2024) Global Scientific Trends in Research Related to Diabetic Sarcopenia from 1993 to 2023: A Bibliometric Analysis. *Journal of Biosciences and Medicines*, **12**, 204-222. https://doi.org/10.4236/jbm.2024.123018

Received: February 13, 2024 **Accepted:** March 17, 2024 **Published:** March 20, 2024

Copyright © 2024 by author(s) and Scientific Research Publishing Inc. This work is licensed under the Creative Commons Attribution International License (CC BY 4.0).

http://creativecommons.org/licenses/by/4.0/

Abstract

Objectives: In this study, bibliometric approach was used to explore the literature in the field of research related to Diabetic Myasthenia Gravis in order to identify the current research progress in Diabetic Myasthenia Gravis related research and to help the researchers to predict the future hotspots in the field of research and to provide reference for the research. Methods: Literature related to diabetic sarcopenia published from 1993 to 2023 since the inception of the repository was extracted from the Web of Science Core Collection (WoSCC) and bibliometric analyses were performed. We have analysed the published literature of the last approximately almost 30 years, as well as publication and citation analyses from different countries, institutions, journals and authors. For keywords, we performed co-occurrence, clustering, timeline view and citation burst analysis. Results: On the basis of 1564 publications, we found a continuous increase in the number of publications and citations, especially in the last six years. The United States is the most representative country, and Seoul National University (SNU) is the most representative institution. The most popular journal in the field is Diabetes Care; Fukui, Michiaki is the most prolific author, leading many studies related to diabetic sarcopenia. The most frequently cited reference was a revised European consensus on the definition and diagnosis of sarcopenia; the most cited keywords were related to physiological factors of diabetes, sarcopenia and related conditions, such as "insulin resistance", "skeletal muscle", "body composition", "risk" and "prevalence". Conclusion: With more and more studies on the relationship between diabetic sarcopenia, this study presents the current status and trend of research related to diabetic sarcopenia over the past nearly 30 years through the visualization software CiteSpace. It can help researchers identify potential collaborators and partner institutions, hotspots and research frontiers in the field of diabetic sarcopenia. However, our work is only based on the English language literature in the WoSCC database, and for future studies, we recommend that researchers explore the literature from multiple databases to enhance the scope of their research.

Keywords

Diabetes, Sarcopenia, Bibliometrics, Research Trends, Citespace

1. Introduction

Diabetes mellitus is a common chronic disease with a growing global prevalence [1]. Approximately 537 million adults worldwide had diabetes in 2021, and that number is expected to rise to 643 million by 2030 and 783 million by 2045 [2]. Diabetes mellitus is a metabolic disorder caused by impaired insulin secretion and increased insulin resistance, and the vast majority of cases are type 2 diabetes mellitus (T2DM). Many studies have found a strong relationship between diabetes and sarcopenia. Sarcopenia was firstly proposed by Rosenberg in 1989, sarcopenia is a group of low cognitive and high morbidity diseases, the prevalence of sarcopenia varies from 5.5% to 25.7% in various regions [3], clinically defined as a progressive skeletal muscle disease, type II fibre dominated by muscle fibre atrophy, reduced motor unit number and muscle Type II fibre-based muscle fibre atrophy, reduced number of motor units and intramuscular fat accumulation are the main pathological features. With the global ageing of the population, sarcopenia has become a common condition in the elderly, which significantly increases the risk of falls, disability and death [3]. Studies have shown that the prevalence of sarcopenia in 60 - 70 year olds ranges from 5% to 13%, while >80 years of age can be as high as 11% to 50%, and it is predicted that the number of people with the disease may be as high as 500 million by 2050 [4], and sarcopenia has become a global public health problem [5]. The elderly are at high risk of sarcopenia due to ageing, and skeletal muscle is important for systemic glucose metabolic homeostasis. A recent Korean cross-sectional study suggests that sarcopenia is an independent influence on metabolic syndrome in middle-aged and elderly populations [6]. It has been shown that sarcopenia has become an independent risk factor for T2DM [7]. There is also evidence of an interaction between sarcopenia and T2DM [8]. Diabetes mellitus and sarcopenia often occur in combination and interact in a vicious circle: diabetes mellitus hyperglycaemia and insulin resistance cause myosin catabolism to exceed myosin synthesis, which leads to loss of muscle mass, which in turn leads to an imbalance in the function of glucose metabolism in skeletal muscle, which exacerbates insulin resistance, and which leads to an increase in the amount of muscle mass. Relevant studies have shown that patients with T2DM have a 55% increased risk of developing sarcopenia compared to non-T2DM patients [9]. Although there are more and more scientific researches on diabetes mellitus, such as the incidence of diabetes mellitus in the population, the pathogenesis, and the connection between the two. However, there is a lack of authoritative statements and scientific guidelines on whether diabetes affects sarcopenia first, or whether sarcopenia affects diabetes first, or whether the two affect each other at the same time, and there is a lack of research on the development trend and hotspots of sarcopenia, which fails to provide scientific guidance for researchers in this field. Bibliometrics is a method of analysis that provides a comprehensive perspective or quantitative parametric analyses of an entire field of research or of a specific scientific application [10] [11] [12]. In this study, CiteSpace software was used to visualise and analyse the literature on diabetic sarcopenia published in the past 30 years, to understand the currentstatus and research hotspots, and to help guide future research directions.

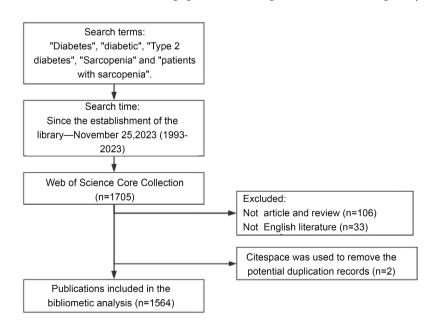
2. Sources and methods

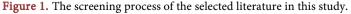
2.1. Literature Search and Screening

We searched the literature from WoSCC for analysis. The search strategy is "((TS = ("Diabetes" OR "diabetic" OR "Type 2 diabetes")) AND ((TS = (Sarcopenia)) OR TS = (patients with sarcopenia)))". This search was carried out on 25 November 2023. The study included research papers and reviews published since the establishment of the library until 25 November 2023 (1993-2023). Article exclusion criteria are: 1) Articles from books, conference abstracts, letters, conference proceedings, editorial materials, etc. 2) Articles in non-English languages. The screening process is shown in **Figure 1**.

2.2. Research Tools

The main research tool for this paper is the Citespace software developed by Dr





Chao-Mei Chen of Drexel University, USA. This is an information visualisation software developed in Java language, which can be used to measure the collection of literature in a particular field in order to identify the critical path of the development of the discipline, and to analyse the evolution and development frontiers of the discipline by drawing a series of visual maps [13] [14].

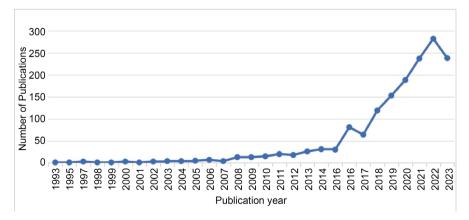
2.3. Methods of Analysis

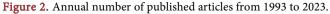
The English literature information retrieved and screened in WoSCC was exported in the form of full records and plain text of the references used, and the files were named with the beginning of download, and saved into the pre-established folders respectively. Different countries, institutions, authors, cited journals, cited literature, keywords (co-occurrence, clustering, timeline, outbreaks) were visualised and analysed using the Citespace, V. 6.2.R2 software, with the time zones spanning 1993-2023 and the time nodes set to 1year to generate the visualisation maps.

3. Results

3.1. Publication Volume Analysis

We analyzed the annual publication volume from the year of library construction to 2023 by Citespace and imported it into Excel to generate a line graph, as shown in **Figure 2**. The time trend analysis showed that the first article on sarcopenia was published by Evans W J *et al.* [15] in 1993 with the title "sarcopenia and age-related changes in body composition and functional capacity". From 1993 to 2023, the number of publications increased from 1 per year to 238 per year. 1993-2007, the number of publications was relatively low; 2007-2015, the number of publications increased slowly, indicating that the study of diabetes sarcopenia gradually attracted the attention of researchers; 2015-2023, the number of publications increased particularly rapidly, with an average of 1 per year. The number of articles increased particularly rapidly, with an average increase of 26 articles per year, indicating that the research in this field has been highly valued by researchers at this stage.





3.2. Distribution Analysis of Countries and Institutions

The Country of 1564 documents was visualised and analysed by Citespace and Figure 3 was obtained. All the literature included was from 69 countries. The data in the upper left corner of the figure show that "N = 75, E = 407, Density is 0.1467", where "N" stands for nodes, and the size of the nodes represents the number of articles issued, and the larger the size of the country's name, the more articles are issued. "E" stands for the line between nodes, representing the connection between countries, the thicker the line, the more cooperation between authors of countries. Of these countries, the United States (n = 382) had the most publications, followed by Japan (n = 266), China (n = 230), South Korea (n= 174) and England (n = 100), with the United States of America far outstripping the others in terms of the number of articles sent, as shown in Table 1. By visualising and analysing the institutions, a total of 473 institutions were involved in this research area, as shown in Figure 4. According to the data in the upper left corner of the graph, "N = 473, E = 1323, Density is 0.0119". Among them, the top five institutions in terms of the number of publications were Seoul National University (SNU) (n = 39), Kyoto Prefectural University of Medicine (n = 38), Yonsei University (n = 35), University of London (n = 25), and Seoul National University Hospital (n = 25), as shown in **Table 1**.

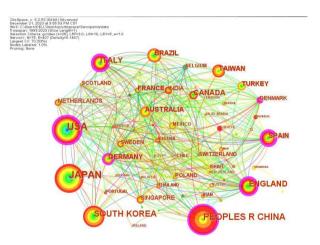


Figure 3. National co-occurrence map of studies related to diabetic sarcopenia from 1993 to 2023.

Rank	Publication	Country	Publication	Institution
Капк	Publication	Country	Publication	Institution
1	382	USA	39	SNU
2	266	Japan	38	Kyoto Prefectural University of Medicine
3	230	China	35	Yonsei University
4	174	South Korea	25	University of London
5	100	England	25	Seoul National University Hospital

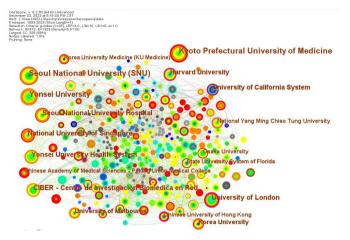


Figure 4. Institutional map of studies related to diabetic sarcopenia from 1993 to 2023

3.3. Analysis of Authors and Cited Authors

The authors of these 1564 documents were analysed by Citespace and 659 nodes (N) and 1339 connectors (E) were obtained, as shown in **Figure 5**. It shows a total of 1,339 articles published by 659 authors. The top five authors were Fukui, Michiaki (n = 36), Hamaguchi, Masahide (n = 35), Hashimoto, Yoshitaka (n = 32), Okamura, Takuro (n = 28) and Yamazaki, Masahiro (n = 25) as shown in **Table 2**. Fukui, Michiaki and Hamaguchi, Masahide have a similar research focus on influencing factors [16]-[21], pathogenesis [22] [23] [24] [25], and prevalence [26], and there are many collaborations betweenthem. The distribution of cited authors is shown in **Figure 6**. Cruz-Jentoft AJ had the highest frequency of citations (662), followed by Chen LK (357), Park SW (258), Janssen I (239) and Morley JE (238), as shown in **Table 2**. **Figure 6** shows that only Janssen I and Baumgartner RN have purple rings, indicating that the centrality of all other cited authors is <0.1.

3.4. Journals and References Are Co-Cited for Analysis

Journal co-citation analysis mainly focuses on analysing the correlation and similarity between journals, and the influence of journals depends on the co-citation frequency of journals, which reflects the influence of journals in a specific research field. Journal co-citation analysis of 1564 articles through Citespace is shown in **Figure 7**. At K = 10, 420 nodes (N) and 3820 connectors (E) were generated with a Density of 0.0432, and the connectors between the nodes indicated co-citation relationships. As can be seen from the figure, only one purple ring appears in these nodes, indicating the overall low centrality of these cited journals. Diabetes Care was the most frequently cited journal, followed by Journals of Gerontology Series A-biological Sciences And Medical Sciences (J Gerontol A-Biol), Plos One, Age Ageing, and J Am Med Dir Assoc. Eighty per cent of the top five co-cited journals were medical journals with high impact factors, as shown in **Table 3**.

Rank	Publication	Author	Citedfrequency	Cited author	Centrality
1	36	Fukui, Michiaki	662	Cruz-Jentoft A J	0.09
2	35	Hamaguchi, Masahide	357	Kyoto Prefectural University of Medicine	0.04
3	32	Hashimoto, Yoshitaka	258	Yonsei University	0.09
4	28	Okamura, Takuro	239	University of London	0.14
5	25	Yamazaki, Masahiro	238	Seoul National University Hospital	0.08

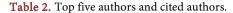
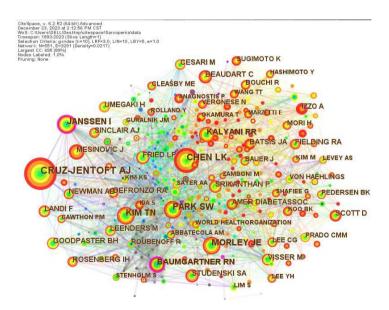
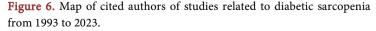




Figure 5. Author map of studies related to diabetic sarcopenia from 1993 to 2023.





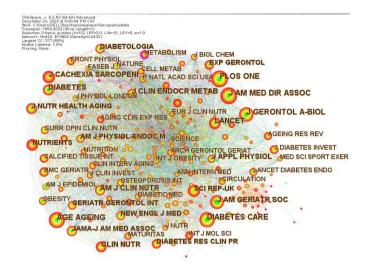


Figure 7. Journal citations from studies related to diabetic sarcopenia from 1993 to 2023.

Table 3. The top five cited journals.

Rank	Cited frequency	Journal	Impact Factor	Centrality
1	808	Diabetes Care	16.2	0.03
2	805	J Gerontol A-Biol	5.1	0.06
3	770	Plos One	3.7	0.03
4	764	Age Ageing	6.7	0.04
5	727	J Am Med Dir Assoc	7.6	0.01

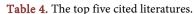
Figure 8 shows the co-citation graph of the cited references, which generates 846 nodes (N) and 3289 connectors (E) with a Density of 0.0092 at K = 10. These two articles describe the revision of the previous European consensus on the definition and diagnosis of sarcopenia by the European Working Group on sarcopenia in Older People (EWGSOP) and the update of the 2019 consensus on the diagnosis and treatment of sarcopenia by the Asian Working Group on sarcopenia, respectively. The third and fourth references detail the bidirectional relationship between sarcopenia and type 2 diabetes mellitus [8], the pathophysiological dissection of current treatment options for sarcopenia, and the future potential for disease prevention [27]. The fifth cited document was sarcopenia in Asia: Chen LK's consensus report of the Asian sarcopenia working group published in 2014 [28]. The top five co-cited documents are shown in **Table 4**. As a result, there is no uniform definition and diagnostic criteria for sarcopenia, and the relationship between diabetes mellitus and sarcopenia is slowly being studied.

3.5. Keyword Analysis

3.5.1. Keyword Co-Occurrence Analysis

Keywords can fully summarise the content of the article and reflect the focus of

Rank	Cited frequency	Reference
1	268	Sarcopenia: revised European consensus on definition and diagnosis
2	145	Asian Working Group for Sarcopenia: 2019 Consensus Update on Sarcopenia Diagnosis and Treatment
3	116	Sarcopenia and type 2 diabetes mellitus: a bidirectional relationship
4	87	Sarcopenia
5	238	Sarcopenia in Asia: Consensus Report of the Asian Working Group for Sarcopenia



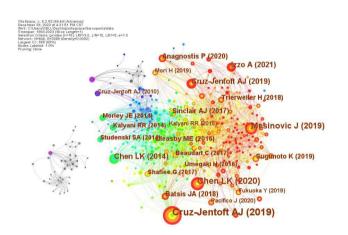


Figure 8. The literature on diabetic sarcopenia from 1993 to 2023 was cited.

the research field, while the keyword frequency distribution can reflect the research basis and current status of the research topic [29]. The keywords of 1564 articles were analysed for co-occurrence by Citespace, and **Figure 9** was obtained. At K = 10, 453 nodes (N) and 3726 connectors (E) were generated with a Density of 0.0364. The most frequently occurring keyword was sarcopenia, followed by insulin resistance, skeletal muscle, body composition, risk. Body composition had the highest centrality of 0.22. The first 10 keywords and their centrality are shown in **Table 5**. Insulin resistance and muscle mass are the focus of concern for people with diabetic sarcopenia. Therefore, the ultimate goal of any study is to improve physical functioning in patients with diabeticsarcopenia.

3.5.2. Keyword Clustering and Timeline Graph Analysis

Cluster mapping focuses on reflecting structural features between clusters, and keyword clustering improves the accuracy of summarising research areas. Through the keyword clustering function of CiteSpace, **Figure 9** was clustered to obtain the keyword clustering map in **Figure 10**. The Q-value of keyword clustering is 0.3143 > 0.3 and S-value is 0.6833 > 0.5, which indicates that the structure of clustering out is significant and the clustering is efficient and meaning-ful. A total of 8 clusters were identified in the cluster analysis, namely #0 skeletal muscle, #1 prevalence, #2 muscle atrophy, #3 c reactive protein, #4 insulin resistance, #5 heart failure, #6 cardiovascular, #7 t cells. The timeline view focuses on

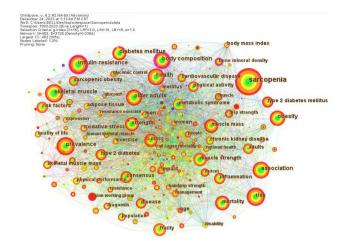


Figure 9. Keyword co-occurrence map of studies related to diabetic sarcopenia from 1993 to 2023.

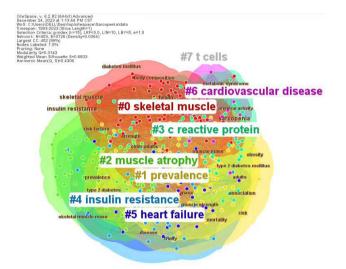


Figure 10. Keyword cluster map of studies related to diabetic sarcopenia from 1993 to 2023.

Table 5. T	op 10 keywords	and their	centrality.
------------	----------------	-----------	-------------

Rank	Keyword	frequency	centrality
1	sarcopenia	513	0.07
2	insulin resistance	309	0.1
3	skeletal muscle	302	0.07
4	body composition	238	0.22
5	risk	237	0.04
6	prevalence	232	0.01
7	older adults	230	0.01
8	health	218	0.02
9	association	193	0.02
10	diabetes mellitus	189	0.06

the relationships between clusters and the historical span of keywords in a particular cluster [30], see **Figure 11**. The size of the nodes indicates the frequency of occurrence, and the lines between the nodes indicate the 2 keywords present in the same article or articles. From the timeline chart, "skeletal muscle" and "prevalence" appeared earlier, while "muscle atrophy" and "heart failure" are the most recent studies, and "prevalence" has continued to be a hot research topic.

3.5.3. Keyword Emergence Analysis

The emergent keywords are generated using CiteSpace mutation word detection technology, which can show that the keywords are used significantly more often in a certain period of time, and the keywords with citation frequency indicate that the specific keywords have a high citation rate in a specific period of time, which reveals the hotspots of research in a certain research area in a specific period of time [31]. Among the 25 emergent words shown in the results (Figure 12), the strongest emergent word is "metabolic syndrome", which was produced in 2009, "asign working group" and "protein synthesis" are the hot spots and research trends in recent years. It is also evident that the consensus on the diagnostic criteria for sarcopenia has been continuously researched and updated, and that research on sarcopenia has become more in-depth, with multidisciplinary co-operation from pathophysiology and other disciplines.

4. Discussion

4.1. Overview

The high prevalence of diabetes mellitus and sarcopenia has become a cause of heavy social and economic burden [32] [33] [34]. In this study, we analysed the development of diabetic sarcopenia, as well as research hotspots and future trends.

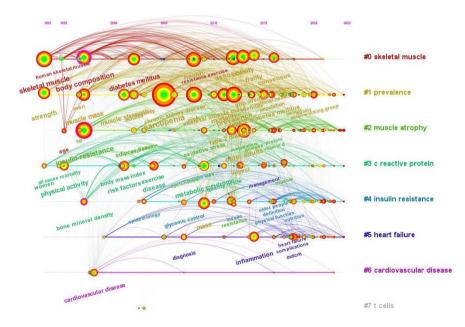


Figure 11. Keyword time map of studies related to diabetic sarcopenia from 1993 to 2023.

Keywords	Year S	StrengthBegin End
older men	1993	5.25 1993 2011
lean body mass	1995	4.94 1995 2018
elderly men	1997	6.88 1997 2011
insulin sensitivity	1997	5.38 1997 2017
body composition	1997	14.4 1999 2015
creactive protein	2002	3.89 2002 2019
growth factor i	2005	6.01 2005 2015
essential amino acio	ls 2005	3.95 2005 2011
human skeletal mus	cle 1995	9.83 2006 2016
adipose tissue	2002	3.94 2006 2015
amino acids	2008	4.87 2008 2015
skeletal muscle	1993	4.63 2008 2013
metabolic syndrome	2009	12.23 2009 2016
resistance exercise	2009	4.49 2009 2016
Weight loss	2009	4.07 2009 2014
body mass index	2001	3.52 2009 2012
postmenopausal wo	men 1998	3.93 2012 2018
resistance	2012	3.65 2012 2014
insulin resistance	1997	4.93 2015 2016
physical function	2016	3.63 2016 2018
performance	2017	4.94 2017 2020
bioelectrical impeda	nce 2017	3.48 2017 2018
elderly patients	2018	4.86 2018 2019
asian working group	2020	5.57 2021 2023
protein synthesis	2021	3.82 2021 2023

Top 25 Keywords with the Strongest Citation Bursts

Figure 12. Key words outburst map of studies related to diabetic sarcopenia, 1993-2023.

Our findings indicate that publications in this area are growing rapidly and that the United States is now the leader in this field. According to our study, the hot topic of research in this field is the etiology of sarcopenia, and the representative key words are "insulin resistance", "skeletal muscle", "body composition" and "prevalence". This study provides systematic guidance and potential research directions for researchers in this field.

4.2. Principal Findings

Evans W J equalled the first published study of the symptoms and possible factors influencing sarcopenia in 1993 [15]. In the later period, the number of publications was sparse from 1993 to 2007, and showed a slow increase from 2007 to 2015, indicating that studies related to diabetes mellitus oligomerization gradually attracted the attention of researchers during this period. The growth in the number of publications from 2015 to 2023 has been particularly rapid, with an average growth of 26 papers per year, indicating that research in this area is highly valued by researchers at this stage. We hypothesise that there may be two reasons for this, firstly, after the publication of the European Consensus on Definition and Diagnosis of sarcopenia by EWGSOP in 2010 [35] and the consensus report of the Asian sarcopenia working group by Chen LK in 2014 [28], more and more researchers have conducted in-depth studies on sarcopenia. For example, Woo J compared the criteria published by the European Working Group on Sarcopenia in the Elderly, the International Sarcopenia Task Force, and the Foundation for the National Institutes of Health (FNIH) with the Asian Sarcopenia Task Force Consensus Group Definition to explore the feasibility of applying the diagnostic criteria for sarcopenia published by different regions to populations in different regions [36]; Umegaki H [37] also published articles on the topic of hyperglycaemia as a risk factor for age-related decline in muscle mass and function, among others.

Of the relevant articles published worldwide, the United States published 276, or about 17.6 percent of the 1564 articles selected, indicating that the United States is a leader in this field. In terms of citations, the American journal "Diabetes Care" topped the list with 808 citations, indicating that the literature published in the United States is authoritative and reliable in the field of diabetic sarcopenia. On this basis, there is still great potential for research in this area in other countries. The quality of articles published in this area is relatively good, with 20 percent of the top five journals overall coming from the Q1 quartile, 60 percent from the Q2 quartile and 20 percent from the Q3 quartile. The top 5 journals with the most publications were Diabetes Care, J Gerontol A-Biol, Plos One, Age Ageing and J Am Med Dir Assoc.

In summary, most of the papers in these journals are about elderly patients, diabetes, and medicine in general, which is the broad area in which diabetic sarcopenia is located. However, the mechanism of correlation or bi-directionality between diabetic sarcopenia has not been fully elucidated, and there is still much room for research in the relationship between diabetic sarcopenia bi-directionally, and even the co-morbidity of these two with other diseases is also a research trend [38] [39] [40] [41] [42].

4.3. Research Hot Spots and Development Trends

Combined with literature analysis and keyword co-occurrence analysis, it seems that the relationship between sarcopenia and age has been inextricably linked since 1993 when Evans W J published an article entitled "Sarcopenia and agerelated changes in body composition and functional capacity" [15]. In 2005, Kaysen G A published an article entitled "Diabetes, a cause of progressive sarcopenia in dialysis patients?", which for the first time brought the conjecture of a link between diabetes and sarcopenia to the public eye [43]. With the release of the European Consensus on the Definition and Diagnosis of Sarcopenia [35] in 2010 and the publication of the Asian Sarcopenia Working Group Consensus Report [28] in 2014, the research on diabetic sarcopenia has become more and more extensive and in-depth, and the number of publications has shown rapid growth. Current research in this area is centred on four main areas: 1) The elderly are the main population with diabetes and sarcopenia. Short K R et al. [44] have shown that muscle mass tends to decrease with this age. A study by Kalyani R R et al. [45] also indicated that hyperglycaemia accelerates the rate of muscle strength loss with age. 2) Diabetes and the pathogenesis of sarcopenia.T2DM is usually associated with insulin resistance [46], accumulation of advanced glycosylation end-products, oxidative stress [8], inflammatory response [47], hyperglycaemic toxicity and increased lipotoxicity [48], which interfere with normal cellular functioning and result in impaired protein anabolism leading to sarcopenia. With the development of sarcopenia, which further leads to an increase in adiposity and inflammatory factors such as TNF- α in the body, the risk of developing T2DM increases [49]. Muvhulawa N et al. [50] who showed that highsensitivity C-reactive protein, interleukin-6 and tumour necrosis factor-alpha, which are independently associated with deterioration of muscle function and sarcopenia in T2DM, emphasised the importance of strengthening intracellular antioxidant systems to maintain muscle mass, strength and function in patients with T2DM. Bouchi R et al. [51] human study also showed that studying insulin therapy attenuates the loss of muscle mass, reduces the incidence of sarcopenia or alleviates the symptoms of sarcopenia in Japanese patients with type 2 diabetes mellitus. 3) Co-morbidity of diabetic sarcopenia with other diseases. The results of related studies suggest that diabetes mellitus and sarcopenia are associated with debilitating, obesity, cardiovascular disease, stroke and other [38] [39] [40] [41] [42] diseases, although the relevant pathways of action have not been fully explained. E.g., Boonpor J [52] study says screening and prevention of sarcopenia in patients with type 2 diabetes may help prevent cardiovascular disease complications. Sinclair A J [53] showed that the decline in muscle mass, strength and function associated with diabetes leads to sarcopenia, weakness and ultimately disability, and that weakness mediates the pathogenesis of disability in older people with diabetes.

In conclusion, the present study was a bibliometric analysis of studies related to diabetic sarcopenia over a period of almost 30 years. At present, research in the field of diabetic sarcopenia has received extensive attention and some satisfactory results have been achieved. However, there is a lack of authoritative guidelines on the treatment of diabetic sarcopenia in terms of its pathogenesis, and researchers are continuing their work in this area, which will provide us with more effective guidance.

5. Strengths and Limitations

This is the first bibliometric analysis of the research in the field of diabetic sarcopenia, which can provide scientific information, predict research hotspots and research trends, summarize the current status of research in this field, and further promote the development of this field. However, this paper only included the literature from one database and only analyzed the literature published in English, which may affect the prediction of research hotspots. Multi-center and large-sample studies can be carried out in the future to deepen the understanding of this field and actively explore the preventive and countermeasure measures.

6. Conclusion

This study was based on CiteSpace software to analyse data from the literature related to diabetic sarcopenia included in WoSCC. The clear and intuitive knowledge map truly and objectively presents the current research status and comparative analysis of its research hotspots and development trends, which is conducive to the rapid prediction of potential future research dynamics. Sixty-nine countries are currently involved in this area of research, which has developed rapidly in recent years. The United States and Seoul National University are representative countries and institutions, and Fukui, Michiaki is a pioneer in this field. Through the analyses, in the future, we should continue to pay attention to the progress of related research in other countries and strengthen the cooperation among countries, institutions and authors to promote the development of related research.

Funding

This work was funded by the Science and Technology Programme of Yunnan Provincial Science and Technology Department (202101BA070001-118).

Conflict of Interest

The authors declare that the research was conducted in the absence of any commercial or financial relationships that could be construed as a potential conflict of interest.

References

- Sun, H., Saeedi, P., Karuranga, S., Pinkepank, M., Ogurtsova, K., Duncan, B.B., *et al.* (2022) IDF Diabetes Atlas: Global, Regional and Country-Level Diabetes Prevalence Estimates for 2021 and Projections for 2045. *Diabetes Research and Clinical Practice*, 183, Article 109119. <u>https://doi.org/10.1016/j.diabres.2021.109119</u>
- [2] Guerra, J., Dias, M.M.G., Brilhante, A.J.V.C., Terra, M.F., Garcia-Arevalo, M. and Figueira, A.C.M. (2021) Multifactorial Basis and Therapeutic Strategies in Metabolism-Related Diseases. *Nutrients*, 13, Article 2830. <u>https://doi.org/10.3390/nu13082830</u>
- [3] Cruz-Jentoft, A.J., Bahat, G.L., Bauer, J.R., Boirie, Y., Bruyère, O. and Cederholm, T., et al. (2019) Erratum: Sarcopenia: Revised European Consensus on Definition and Diagnosis. Age and Ageing, 48, 16-31. <u>https://doi.org/10.1093/ageing/afy169</u>
- [4] Huang, S., Xiang, C. and Song, Y. (2022) Identification of the Shared Gene Signatures and Pathways between Sarcopenia and Type 2 Diabetes Mellitus. *PLOS ONE*, 17, e265221. <u>https://doi.org/10.1371/journal.pone.0265221</u>
- [5] Xia, L., Zhao, R., Wan, Q., Wu, Y., Zhou, Y. and Wang, Y., et al. (2020) Sarcopenia and Adverse Health-Related Outcomes: An Umbrella Review of Meta-Analyses of

Observational Studies. *Cancer Medicine*, **9**, 7964-7978. https://doi.org/10.1002/cam4.3428

- [6] Lee, D.Y. and Shin, S. (2022) Sarcopenia Is Associated with Metabolic Syndrome in Korean Adults Aged over 50 Years: A Cross-Sectional Study. *International Journal* of Environmental Research and Public Health, 19, Article 1330. https://doi.org/10.3390/ijerph19031330
- [7] Wang, T., Feng, X., Zhou, J., Gong, H., Xia, S., Wei, Q., et al. (2016) Type 2 Diabetes Mellitus Is Associated with Increased Risks of Sarcopenia and Pre-Sarcopenia in Chinese Elderly. *Scientific Reports*, 6, Article No. 38937. https://doi.org/10.1038/srep38937
- [8] Mesinovic, J., Zengin, A., De Courten, B., Ebeling, P.R. and Scott, D. (2019) Sarcopenia and Type 2 Diabetes Mellitus: A Bidirectional Relationship. *Diabetes, Metabolic Syndrome and Obesity*, **12**, 1057-1072. https://www.sci-hub.se/10.2147/DMSO.S186600
- [9] Anagnostis, P., Gkekas, N.K., Achilla, C., Pananastasiou, G. and Goulis, D.G. (2020) Type 2 Diabetes Mellitus Is Associated with Increased Risk of Sarcopenia: A Systematic Review and Meta-analysis. *Calcified Tissue International*, **107**, 453-463. <u>https://doi.org/10.1007/s00223-020-00742-y</u>
- [10] Yeung, A.W.K., Tzvetkov, N.T., Georgieva, M.G., Ognyanov, I.V., Kordos, K., Jówik, A., *et al.* (2021) Reactive Oxygen Species and Their Impact in Neurodegenerative Diseases: Literature Landscape Analysis. *Antioxidants & Redox Signaling*, 34, 402-420. <u>https://doi.org/10.1089/ars.2019.7952</u>
- [11] Yeung, A.W.K., Souto, E.B., Durazzo, A., Lucarini, M., Novellino, E., Tewari, D., et al. (2020) Big Impact of Nanoparticles: Analysis of the Most Cited Nanopharmaceuticals and Nanonutraceuticals Research. *Current Research in Biotechnology*, 2, 53-63. <u>https://doi.org/10.1016/j.crbiot.2020.04.002</u>
- [12] Yeung, A.W.K., Tzvetkov, N.T., Jówik, A., Horbanczuk, O.K., Polgar, T., Pieczynska, M.D., *et al.* (2020). Food Toxicology: Quantitative Analysis of the Research Field Literature. *International Journal of Food Sciences and Nutrition*, **71**, 13-21. https://doi.org/10.1080/09637486.2019.1620184
- [13] Chen, C. and Chen, Y. (2005) Searching for Clinical Evidence in CiteSpace. AMIA Annual Symposium Proceedings, 2005, 121-125. https://pubmed.ncbi.nlm.nih.gov/16779014/
- [14] Synnestvedt, M.B., Chen, C. and Holmes, J.H. (2005) CiteSpace II: Visualization and Knowledge Discovery in Bibliographic Databases. AMIA Annual Symposium Proceedings, 2005, 724-728. <u>https://pubmed.ncbi.nlm.nih.gov/16779135/</u>
- [15] Evans, W.J. and Campbell, W.W. (1993) Sarcopenia and Age-Related Changes in Body Composition and Functional Capacity. *Journal of Nutrition*, **123**, 465-468. https://doi.org/10.1093/jn/123.suppl_2.465
- [16] Takahashi, F., Hashimoto, Y., Okada, H., Kondo, Y., Kaji, A., Sakai, R., *et al.* (2023) Dental Care and Oral Conditions Are Associated with the Prevalence of Sarcopenia in People with Type 2 Diabetes: A Cross-Sectional Study. *BMC Endocrine Disorders*, 23, Article No. 76. <u>https://doi.org/10.1186/s12902-023-01331-4</u>
- [17] Kobayashi, G., Hashimoto, Y., Takahashi, F., Kaji, A., Sakai, R., Okamura, T., *et al.* (2022) Impact of Eating Speed on Muscle Mass in Older Patients with Type 2 Diabetes: A Prospective Study of KAMOGAWA-DM Cohort. *Frontiers in Nutrition*, 9, Article 919124. <u>https://doi.org/10.3389/fnut.2022.919124</u>
- [18] Hashimoto, Y., Takahashi, F., Kaji, A., Sakai, R., Okamura, T., Kitagawa, N., et al. (2022) Eating Speed Is Associated with the Presence of Sarcopenia in Older Patients

with Type 2 Diabetes: A Cross-Sectional Study of the KAMOGAWA-DM Cohort. *Nutrients*, **14**, Article 759. <u>https://doi.org/10.3390/nu14040759</u>

- [19] Takahashi, F., Hashimoto, Y., Kaji, A., Sakai, R., Kawate, Y., Okamura, T., *et al.* (2021) Association between Geriatric Nutrition Risk Index and the Presence of Sarcopenia in People with Type 2 Diabetes Mellitus: A Cross-Sectional Study. *Nutrients*, 13, Article 3729. <u>https://doi.org/10.3390/nu13113729</u>
- [20] Takahashi, F., Hashimoto, Y., Kaji, A., Sakai, R., Kawate, Y., Okamura, T., *et al.* (2021) Vitamin Intake and Loss of Muscle Mass in Older People with Type 2 Diabetes: A Prospective Study of the KAMOGAWA-DM Cohort. *Nutrients*, **13**, Article 2335. <u>https://doi.org/10.3390/nu13072335</u>
- [21] Kawano, R., Takahashi, F., Hashimoto, Y., Okamura, T., Miki, A., Kaji, A., et al. (2021) Short Energy Intake Is Associated with Muscle Mass Loss in Older Patients with Type 2 Diabetes: A Prospective Study of the KAMOGAWA-DM Cohort. Clinical Nutrition, 40, 1613-1620. <u>https://doi.org/10.1016/j.clnu.2021.02.049</u>
- [22] Okamura, T., Hasegawa, Y., Hamaguchi, M., Sasano, R. and Fukui, M. (2023) The Role of Chicken Eggs in Modulating Sarcopenic Obesity and Gut Microbiota in *db/db* Mice. *Frontiers in Microbiology*, **14**, Article 1281217. https://doi.org/10.3389/fmicb.2023.1281217
- [23] Nakajima, H., Okada, H., Kobayashi, A., Takahashi, F., Okamura, T., Hashimoto, Y., *et al.* (2023) Leucine and Glutamic Acid as a Biomarker of Sarcopenic Risk in Japanese People with Type 2 Diabetes. *Nutrients*, **15**, Article 2400. https://doi.org/10.3390/nu15102400
- [24] Bamba, R., Okamura, T., Hashimoto, Y., Majima, S., Senmaru, T., Ushigome, E., et al. (2022) Extracellular Lipidome Change by an SGLT2 Inhibitor, Luseogliflozin, Contributes to Prevent Skeletal Muscle Atrophy in db/db Mice. Journal of Cachexia, Sarcopenia and Muscle, 13, 574-588. <u>https://doi.org/10.1002/jcsm.12814</u>
- [25] Okamura, T., Okada, H., Hashimoto, Y., Majima, S., Senmaru, T., Nakanishi, N., et al. (2021) Let-7e-5p Regulates IGF2BP2, and Induces Muscle Atrophy. Frontiers in Endocrinology, 12, Article 791363. <u>https://doi.org/10.3389/fendo.2021.791363</u>
- [26] Takahashi, F., Hashimoto, Y., Kaji, A., Sakai, R., Kawate, Y., Okamura, T., et al. (2020) Habitual Miso (Fermented Soybean Paste) Consumption Is Associated with a Low Prevalence of Sarcopenia in Patients with Type 2 Diabetes: A Cross-Sectional Study. Nutrients, 13, Article 72. <u>https://doi.org/10.3390/nu13010072</u>
- [27] Cruz-Jentoft, A.J. and Sayer, A.A. (2019) Sarcopenia. *The Lancet*, **393**, 2636-2646. https://doi.org/10.1016/S0140-6736(19)31138-9
- [28] Chen, L.-K., Liu, L.-K., Woo, J., Assantachai, P., Auyeung, T., Bahyah, K.S., *et al.* (2014) Sarcopenia in Asia: Consensus Report of the Asian Working Group for Sarcopenia. *Journal of the American Medical Directors Association*, **15**, 95-101. https://doi.org/10.1016/j.jamda.2013.11.025
- [29] Chen, C. (2012) Predictive Effects of Structural Variation on Citation Counts. *Journal of the American Society for Information Science and Technology*, 63, 431-449. https://doi.org/10.1002/asi.21694
- [30] Cobo, M.J., López-Herrera, A.G., Herrera-Viedma, E. and Herrera, F. (2011) Science Mapping Software Tools: Review, Analysis, and Cooperative Study among Tools. *Journal of the American Society for Information Science and Technology*, **62**, 1382-1402. <u>https://doi.org/10.1002/asi.21525</u>
- [31] Yan, W., Zheng, K., Weng, L., Chen, C., Kiartivich, S., Jiang, X., *et al.* (2020) Bibliometric Evaluation of 2000-2019 Publications on Functional Near-Infrared Spectroscopy. *NeuroImage*, **220**, Article 117121.

https://doi.org/10.1016/j.neuroimage.2020.117121

- [32] Wu, D., Mei, Y., Sun, Z., Duan, H. and Deng, N. (2023) Multi-Feature Map Integrated Attention Model for Early Prediction of Type 2 Diabetes Using Irregular Health Examination Records. *IEEE Journal of Biomedical and Health Informatics*, 28, 1656-1667. https://doi.org/10.1109/JBHI.2023.3344765
- [33] Dai, P.Y., Yuan, Q.J., Peng, Z.Z., Xie, Y.Y., Tao, L.J. and Huang, L. (2023) [Status Quo and Research Progress in Diagnosis and Treatment of Patients with Diabetes Mellitus and Chronic Kidney Disease]. Acta Academiae Medicinae Sinicae, 45, 987-996. <u>https://www.sci-hub.se/10.3881/j.issn.1000-503X.15469</u>
- [34] Huang, T., Li, C., Chen, F., Xie, D., Yang, C., Chen, Y., et al. (2023) Prevalence and Risk Factors of Osteosarcopenia: A Systematic Review and Meta-Analysis. BMC Geriatrics, 23, Article No. 369. <u>https://doi.org/10.1186/s12877-023-04085-9</u>
- [35] Cruz-Jentoft, A.J., Baeyens, J.P., Bauer, J.M., Boirie, Y., et al. (2010) Sarcopenia: European Consensus on Definition and Diagnosis: Report of the European Working Group on Sarcopenia in Older People. Age and Ageing, 39, 412-423. https://doi.org/10.1093/ageing/afq034
- [36] Woo, J., Leung, J. and Morley, J.E. (2015) Defining Sarcopenia in Terms of Incident Adverse Outcomes. *Journal of the American Medical Directors Association*, 16, 247-252. <u>https://doi.org/10.1016/j.jamda.2014.11.013</u>
- [37] Umegaki, H. (2015) Sarcopenia and Diabetes: Hyperglycemia Is a Risk Factor for Age-Associated Muscle Mass and Functional Reduction. *Journal of Diabetes Investigation*, 6, 623-624. <u>https://www.sci-hub.se/10.1111/jdi.12365</u>
- [38] Terada, T., Reed, J.L., Vidal-Almela, S., Mistura, M., Kamiya, K. and Way, K.L. (2022) Sex-Specific Associations of Fat Mass and Muscle Mass with Cardiovascular Disease Risk Factors in Adults with Type 2 Diabetes Living with Overweight and Obesity: Secondary Analysis of the Look AHEAD Trial. *Cardiovascular Diabetology*, 21, Article No. 40. <u>https://doi.org/10.1186/s12933-022-01468-x</u>
- [39] Chai, K.-C., Chen, W.-M., Chen, M., Shia, B.C. and Wu, S.-Y. (2022) Association between Preexisting Sarcopenia and Stroke in Patients with Type 2 Diabetes Mellitus. *The Journal of Nutrition, Health & Aging*, 26, 936-944. https://doi.org/10.1007/s12603-022-1846-0
- [40] Yano, T., Katano, S., Kouzu, H., Nagaoka, R., Inoue, T., Takamura, Y., *et al.* (2021) Distinct Determinants of Muscle Wasting in Nonobese Heart Failure Patients with and without Type 2 Diabetes Mellitus. *Journal of Diabetes*, **13**, 7-18. https://doi.org/10.1111/1753-0407.13090
- [41] Umegaki, H. (2016) Sarcopenia and Frailty in Older Patients with Diabetes Mellitus. *Geriatrics & Gerontology International*, 16, 293-299. <u>https://doi.org/10.1111/ggi.12688</u>
- [42] Kim, T.N., Park, M.S., Yang, S.J., Yoo, H.J., Kang, H.J., Song, W., *et al.* (2010) Prevalence and Determinant Factors of Sarcopenia in Patients with Type 2 Diabetes: The Korean Sarcopenic Obesity Study (KSOS). *Diabetes Care*, **33**, 1497-1499. https://doi.org/10.2337/dc09-2310
- [43] Kaysen, G.A. (2005) Diabetes, a Cause of Progressive Sarcopenia in Dialysis Patients? *Kidney International*, 68, 2396-2397. https://doi.org/10.1111/j.1523-1755.2005.00710.x
- [44] Short, K.R., Vittone, J.L., Bigelow, M.L., Proctor, D.N. and Nair, K.S. (2004) Age and Aerobic Exercise Training Effects on Whole Body and Muscle Protein Metabolism. *American Journal of Physiology-Endocrinology and Metabolism*, 286, E92-E101. https://doi.org/10.1152/ajpendo.00366.2003

- [45] Kalyani, R.R., Metter, E.J., Egan, J., Golden, S.H. and Ferrucci, L. (2015) Hyperglycemia Predicts Persistently Lower Muscle Strength with Aging. *Diabetes Care*, 38, 82-90. https://doi.org/10.2337/dc14-1166
- [46] Hata, S., Mori, H., Yasuda, T., Irie, Y., Yamamoto, T., Umayahara, Y., et al. (2021) A Low Serum IGF-1 Is Correlated with Sarcopenia in Subjects with Type 1 Diabetes Mellitus: Findings from A Post-Hoc Analysis of the iDIAMOND Study. Diabetes Research and Clinical Practice, 179, Article 108998. https://doi.org/10.1016/j.diabres.2021.108998
- [47] Kono, Y., Kajita, H., Okada, T., Nakagawa, R., Fujita, T. and Konishi, S. (2022) Mesenchymal Stem Cells Promote IL-6 Secretion and Suppress the Gene Expression of Proinflammatory Cytokines in Contractile C2C12 Myotubes. *Biological and Pharmaceutical Bulletin*, 45, 962-967. <u>https://doi.org/10.1248/bpb.b22-00118</u>
- [48] Habib, S.S., Alkahtani, S., Alhussain, M. and Aljuhani, O. (2020) Sarcopenia Coexisting with High Adiposity Exacerbates Insulin Resistance and Dyslipidemia in Saudi Adult Men. *Diabetes, Metabolic Syndrome and Obesity*, 13, 3089-3097. https://doi.org/10.2147/DMSO.S260382
- [49] Pedersen, M., Bruunsgaard, H., Weis, N., Hendel, H.W., Andreassen, B.U., Eldrup, E., et al. (2003) Circulating Levels of TNF-Alpha and IL-6-Relation to Truncal Fat Mass and Muscle Mass in Healthy Elderly Individuals and in Patients with Type-2 Diabetes. *Mechanisms of Ageing and Development*, **124**, 495-502. https://doi.org/10.1016/S0047-6374(03)00027-7
- [50] Muvhulawa, N., Mazibuko-Mbeje, S.E., Ndwandwe, D., Silvestri, S., Ziqubu, K., Moetlediwa, M.T., *et al.* (2023) Sarcopenia in a Type 2 Diabetic State: Reviewing Literature on the Pathological Consequences of Oxidative Stress and Inflammation Beyond the Neutralizing Effect of Intracellular Antioxidants. *Life Sciences*, 332, Article 122125. <u>https://doi.org/10.1016/j.lfs.2023.122125</u>
- [51] Bouchi, R., Fukuda, T., Takeuchi, T., Nakano, Y., Murakami, M., Minami, I., *et al.* (2017) Insulin Treatment Attenuates Decline of Muscle Mass in Japanese Patients with Type 2 Diabetes. *Calcified Tissue International*, **101**, 1-8. https://www.sci-hub.se/10.1007/s00223-017-0251-x
- [52] Boonpor, J., Pell, J.P., Ho, F.K., Celis-Morales, C. and Gray, S.R. (2024) In People with Type 2 Diabetes, Sarcopenia Is Associated with the Incidence of Cardiovascular Disease: A Prospective Cohort Study from the UK Biobank. *Diabetes, Obesity* and Metabolism, 26, 524-531. <u>https://doi.org/10.1111/dom.15338</u>
- [53] Sinclair, A.J., Abdelhafiz, A.H. and Rodriguez-Manas, L. (2017) Frailty and Sarcopenia—Newly Emerging and High Impact Complications of Diabetes. *Journal of Diabetes and Its Complications*, **31**, 1465-1473. https://doi.org/10.1016/j.jdiacomp.2017.05.003